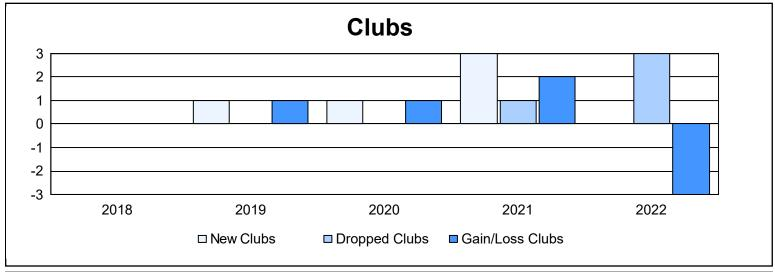
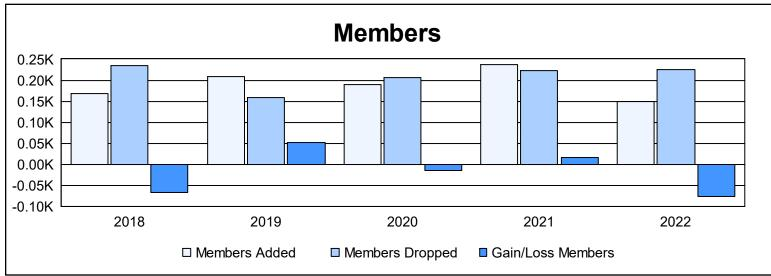
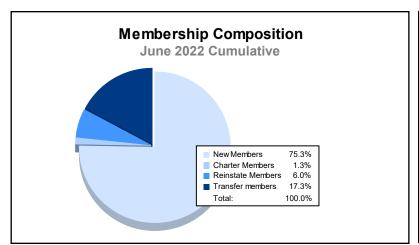
District 201C2 As of June 2022 Cumulative

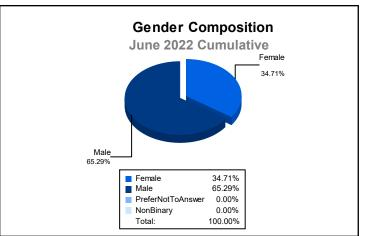
Year	New Clubs	Dropped Clubs	Gain/ Loss Clubs	New Members	Charter Members	Reinstate Members	Transfer Members	Total Member Added	Total Members Dropped	Gain/ Loss Members
2017-2018	0	0	0	152	1	7	7	167	234	-67
2018-2019	1	0	1	157	28	5	19	209	158	51
2019-2020	1	0	1	144	20	0	25	189	205	-16
2020-2021	3	1	2	151	70	9	8	238	222	16
2021-2022	0	3	-3	113	2	9	26	150	226	-76
Average	1	1	0	143	24	6	17	191	209	-18





MBR0065 Page 1 of 2 8/10/2022 3:05:35PM





MBR0065 Page 2 of 2 8/10/2022 3:05:35PM